Accessing Lesson Instructions Via SLS

### Where to access the lessons instructions for the day?

You will access the lesson instructions via your **SLS planner**.

Prior to that, you will need to pin your class groups so that you can view the lesson instructions by default in your planner.

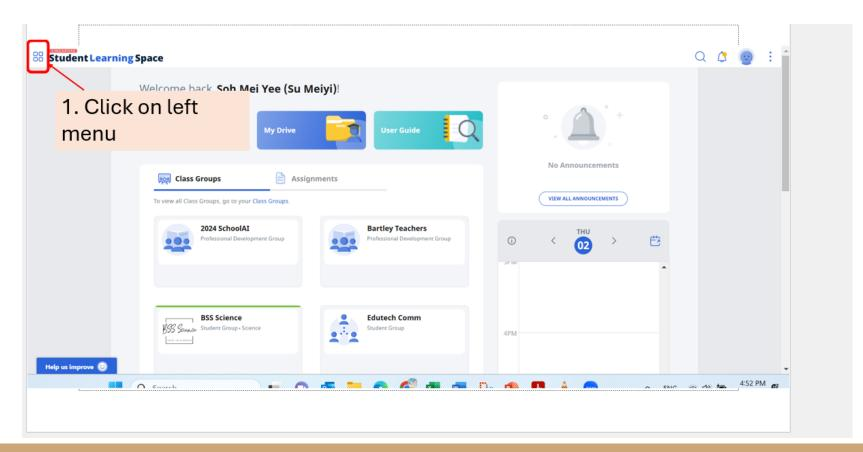
For the Sec 1s:

- Your subject teachers will also be providing instructions and hardcopy work to you before Learners for Life Day.
- You are expected to take note of the expected learning and work to be completed.

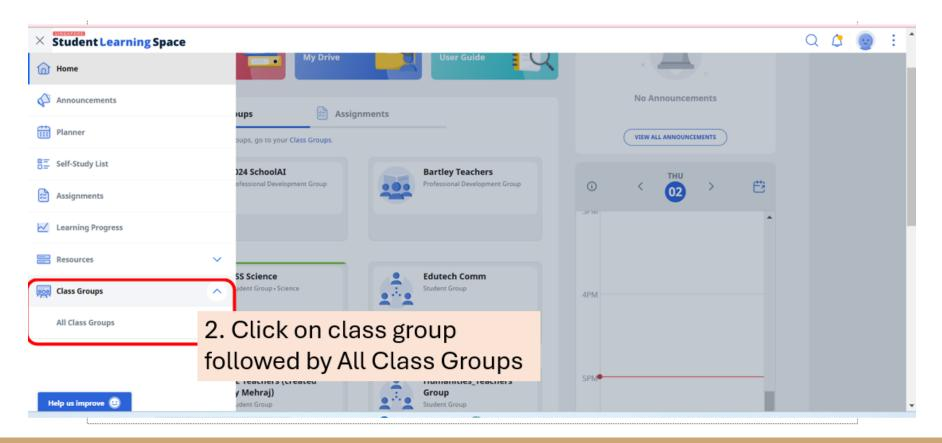
#### Other Benefits Of Pinning your class group

- appear first under the Class Groups tab on the homepage.
- appear under Class Groups from the left menu.
- appear at the top of the list of Class Groups on the Class Groups page.
- appear at the top of the list of Class Groups when assigning a Module.
- appear at the top of the list in dropdown fields involving Class Groups (e.g. when viewing Class Group Notifications).
- appear by default in the Planner.

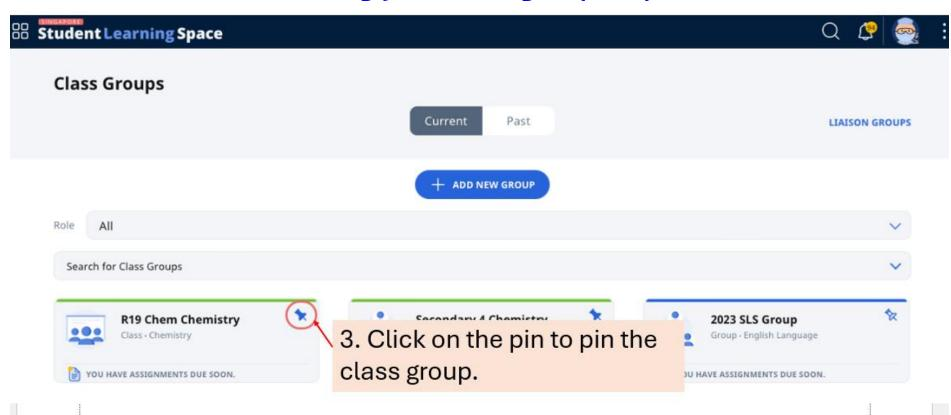
#### In preparation to access the lessons instructions for the day Pinning your class group 1 of 3



### In preparation to access the lessons instructions for the day Pinning your class group 2 of 3

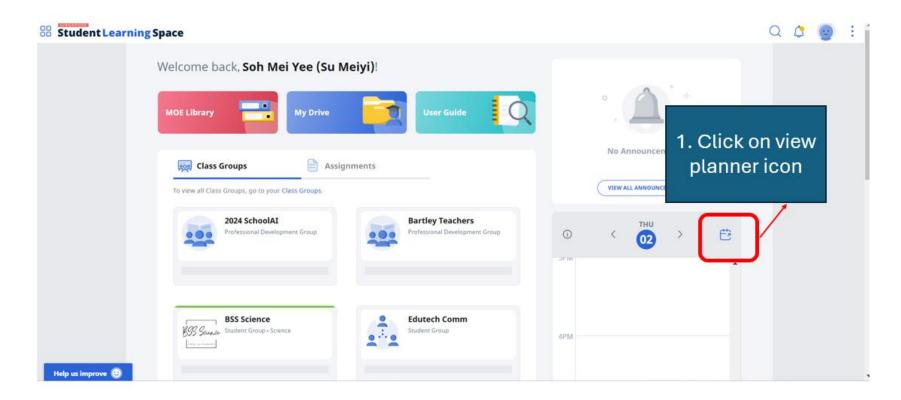


#### In preparation to access the lessons instructions for the day Pinning your class group 3 of 3

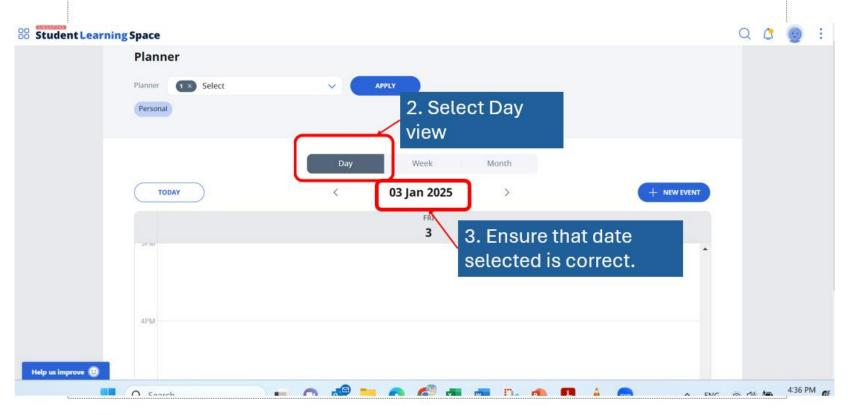


To access the lessons instructions for the day

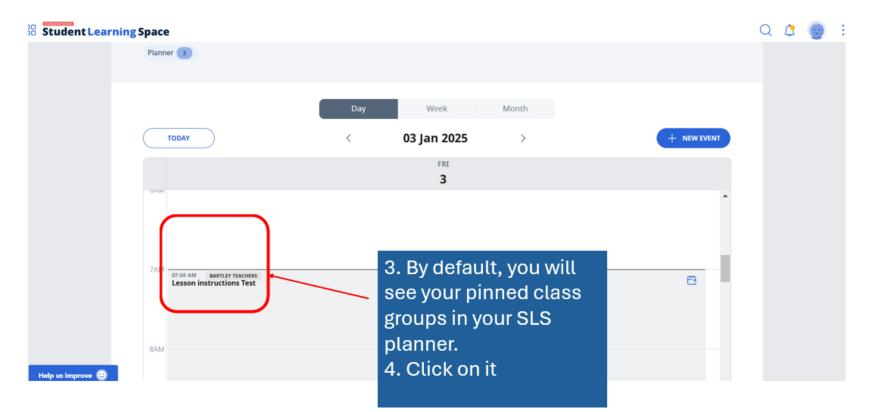
# To access the lessons instructions for the day 1 of 4



## To access the lessons instructions for the day? 2 of 4



# Where to access the lessons instructions for the day? 3 of 4



## Where to access the lessons instructions for the day? 4 of 4

